





投資重點

策略展望



台泥為台灣及大陸南部、西南部領導水泥生產商





Leading cement producer in the region with over 70 years of industry experience



No. 1 cement manufacturer in Taiwan since inception, with over 30% market share and an annual capacity¹ of 10.4 mm tons





Top 3 position in 4 provinces² and No. 6 in China with an annual capacity¹ of 64.3 mm tons³



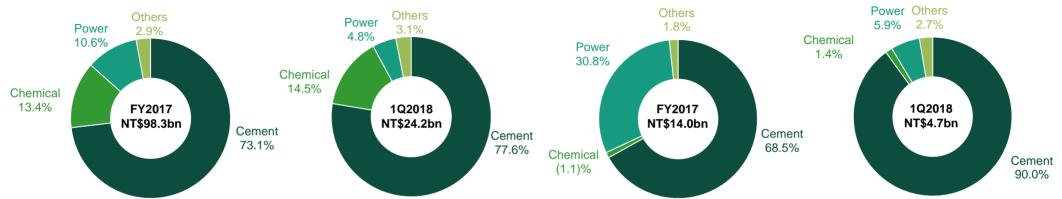
Steady footprint in power, chemical, environmental and transportation businesses



Expanding into green energy and waste treatment businesses

Revenue by segment

Operating profit by segment





台泥旗下事業橫跨多項類別











Environmental¹



Cement

Power

Chemical

Others

Transportation

Business Scope

- Manufactures cement, cement products and ready mix concrete (RMC)
- Cement capacity of 10.4 mm tons in Taiwan and 64.3 mm tons in China respectively²
- 3 and 23 plants in Taiwan and China²
- Ho-Ping Power sells electricity generated by its thermal power plant to Taiwan Power Company
- Growing renewable energy portfolio
- TPCC focuses
 mainly on phenol,
 acetone and
 cyclohexanone
 products
- 8 waste water treatment plants in Taiwan
- 8 incinerationplants in Taiwan
- Anshun plant handles household garbage in China
- Ta-Ho
 Maritime,
 Taiwanese
 bulk-focused
 shipping
 company
- Hoping Industrial Port in Taiwan

Key Stats

- No. 1 in Taiwan since inception
- No. 6 in China cement market and top 3 position in 4 provinces³
- Present in the Chinese market since 2004
- 21.0% market
 share⁴
- Total installed capacity of 1.3 GW
- Renewable assets of 2MW in operation and 56 MW in progress
- Production capacity of 1,420k tons as of YF 2017
- 32% market share in phenol, 46% in acetone, and 100% in cyclohexanone in Taiwan⁵
- Largest waste collector in
 Taipei⁶ with 55,000 metric tons of annual household waste collection
- Fleet of 9 ships⁷
- Capacity of 414,342 mt deadweight tonnage







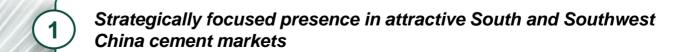
投資重點

策略展望



台泥為台灣及大陸南部、西南部水泥領導生產商, 擁有多元的獲利來源並致力於綠色經濟





- Supply side reform in China supporting favorable supply-demand dynamics and price trend
 - Front running the green revolution in the Chinese cement industry with direct economic benefits
 - 4 Undisputed market leader in the Taiwanese cement market
- Diversified earnings supported by synergistic, stable and well-performing non-cement operations
- 6 Consistently delivering strong results for its shareholders



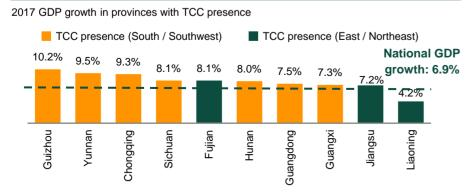




1) 專注經營高吸引力的大陸南部、西南部水泥市場

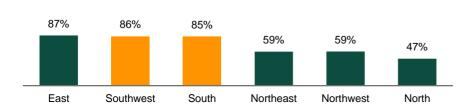


Faster growth backed by strong demand drivers

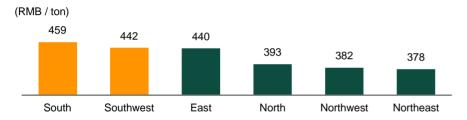


■ Major infrastructure projects include Greater Bay Project

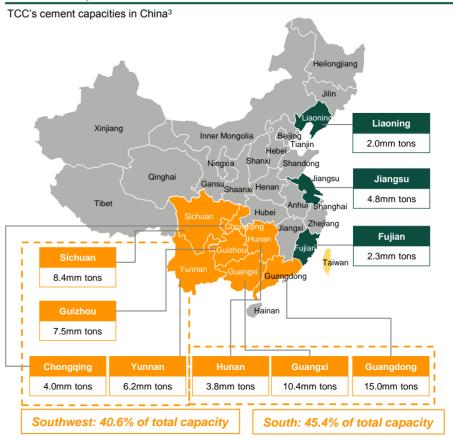
Higher utilization rates¹



Attractive cement price dynamics²



Focused exposure to South and Southwest China



Leading positions in its key markets

- 86% of capacity focused on South and Southwest provinces
- Top 3 position in 4 provinces⁴ (59% of TCC's capacity)





大陸供給策改革支持有利的供需平衡及價格走勢



Chinese cement industry policy leads to supply decline...

Supply-side reform



- Off-peak production
- Tightening capacity replacement measures
- Multi-tiered electricity tariffs policy
- Cement product standard revision (eliminate PC32.5 grade)

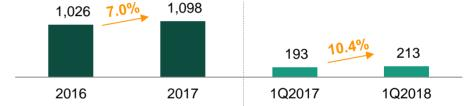
Environmental protection



- Strict environmental protection requirements
- Central & provincial environmental inspection

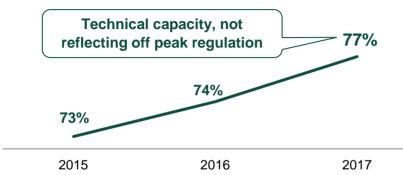
...while robust growth in fixed asset and real estate investments provides demand





Improving clinker supply-demand balance

Clinker utilization rate in China



TCC has seen steady price growth over the last two years







2) 規模及效率使台泥受益於產業結構性改革



TCC's scale and efficiency...

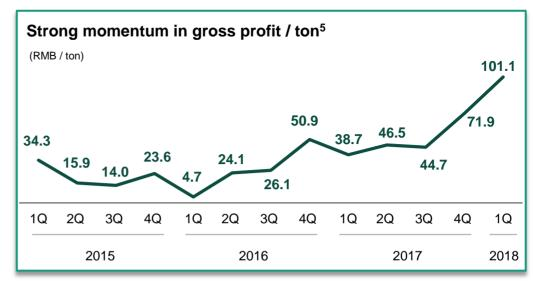
23 plants and 31 kilns in China¹

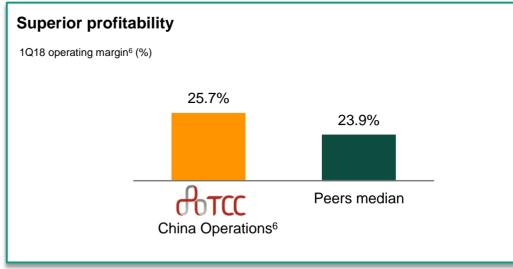
#6 in China Top 3 position in 4 provinces²

22/31 of large-scale³ clinker lines in China (74%4 of TCC's capacity in China)

Dedicated R&D engineering team

...provide competitive advantages









台泥為大陸水泥產業的綠色改革先驅




Pioneering environmentally friendly technology

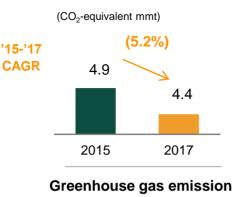


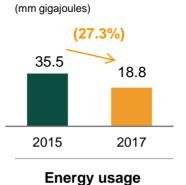
- Waste heat power generation since 1992
- Green fuels (RDF) since 2015
- Industrial / domestic waste co-processing since 2001 / 2015

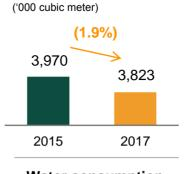
- Award-winning innovations:
- Carbon capture utilization and storage (CCUS)
- Microalgae cultivation technology

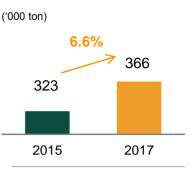
Substantial progress over past years











Water consumption

Coal ashes consumption



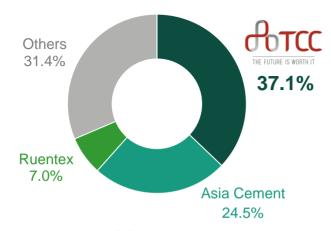


台泥為台灣水泥市場的領導者



Undisputed leader with a very long track record

Market share1



- Consistent #1 position since inception
- **Concentrated** market with top 2 players accounting for 60%+ share
- Leading ready-mixed concrete (RMC) player with strong access to end markets
- Stable cement prices
- Potential benefits from government-backed infrastructure projects
- Present since 1946

Extensive and dominant presence in Taiwan



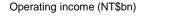




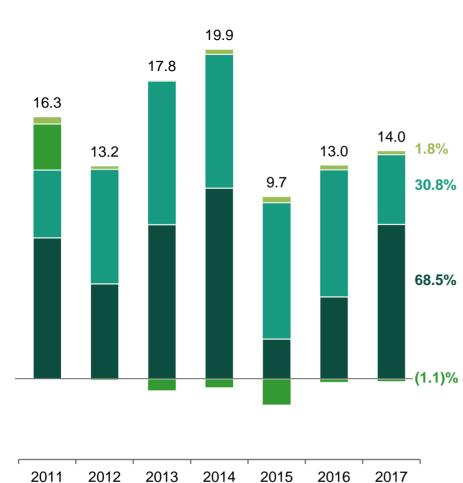
穩定並經營良好的非水泥營運部門 為提供台泥多元的獲利來源和協同效應



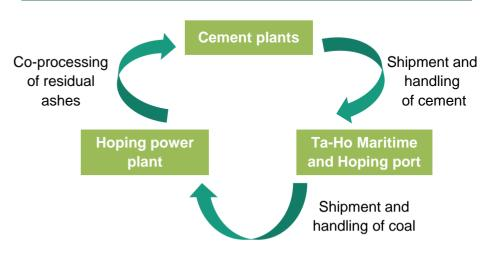
Non-cement operations mitigate cement's earnings volatility



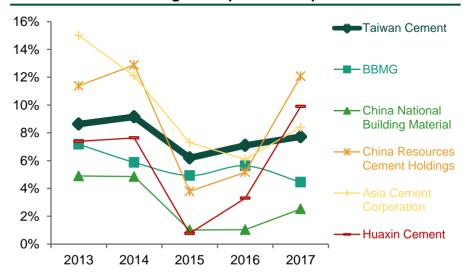




Identifiable synergies through inter-segment operations



More consistent earnings² compared to its peers





Source: Company filings

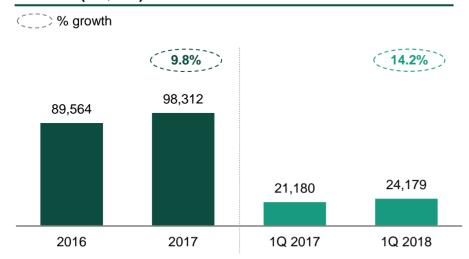
Note: ¹ Others include Transportation segment, Environment segment and production and sale of refractory materials; ² Chinese and Taiwanese cement peers' net income margin based on net income attributable to shareholders



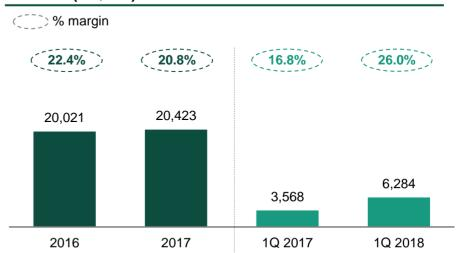
台泥持續達成良好的營運成果



Revenue (NT\$mm)



EBITDA¹ (NT\$mm)



Net income attributable to shareholders (NT\$mm)



Dividend per share (NT\$)







投資重點



策略展望



台泥在水泥、再生能源與廢棄物處理的策略佈局



Cement



Renewable energy





Waste treatment



- <u>Maintain</u>: market position in China and Taiwan
- Consolidate: opportunities in existing markets in China
- Highest standards: stay ahead of regulatory environmental requirements
- Expansion opportunities: beyond Taiwan and China
 - Seek inorganic opportunities
 - Potential partnership with Sanko Holding in Turkey

■ Capitalize on unique opportunity:

- 20% of renewable energy by 2025
- Attractive incentives for investors
- Grow and deliver asset pipeline:
 - Assets with 2MW in operation and56 MW in progress

■ Lever TCC advantages:

- Power market understanding
- National presence
- R&D and engineering expertise

"Home-grown" experience:

- Long track record of waste treatment expertise in Taiwan
- Taiwan kilns operating with 18% alternative raw materials

Developments in co-processing:

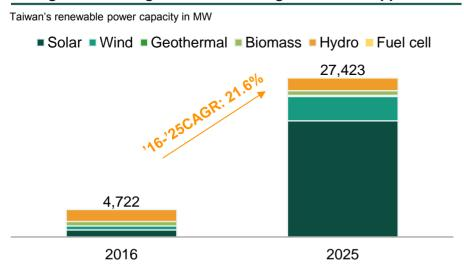
- Waste processing plant in Anshun
- Cement plant with dedicated waste disposal facilities in Shaoquan
- Strategic alliances: partner of choice for global and regional champions:
 - Veolia, Beijing Oriental Landscape



政府支持為再生能源帶來高成長潛力



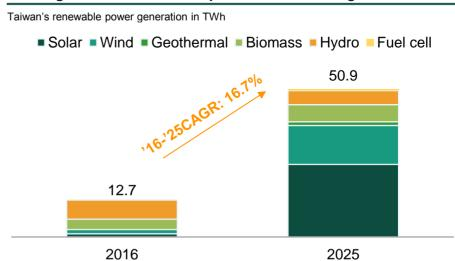
Strong renewables growth on back of government support



Growing pipeline of renewable energy assets

	Changbin solar		Changbin wind	Chiayi fishery solar	Total
Capacity (MW)	2	12	7	37	58
Completion	In operation	June 2019	June 2019	2019	-

Stable growth in renewables power demand and generation



Well-positioned to grow pipeline and deliver projects

- Stringent project screening process with high return threshold
- R&D and engineering expertise
- Better access to secure land parcels and complete projects
- Understanding of power generation market





投資重點

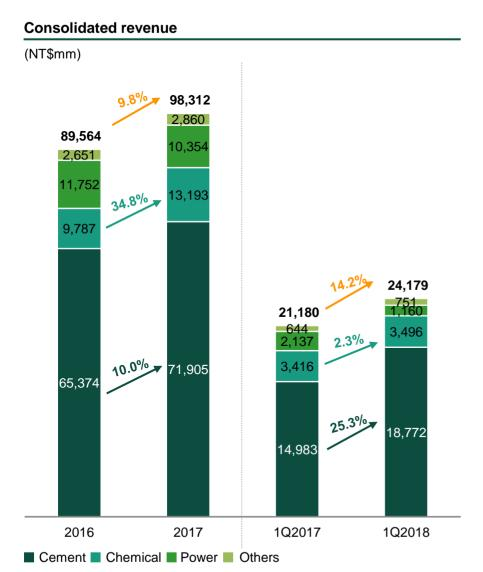
策略展望

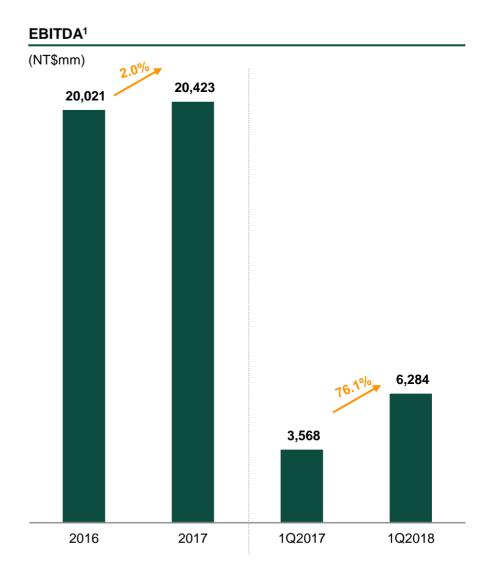




水泥及化工部門良好的營運成果持續推動收入成長



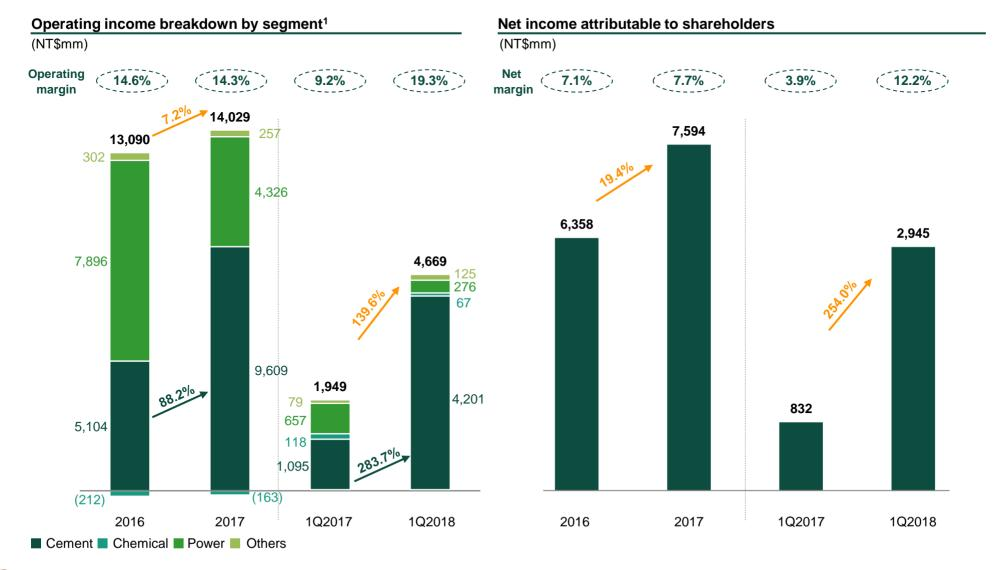






利潤率及營收的成長拉動獲利



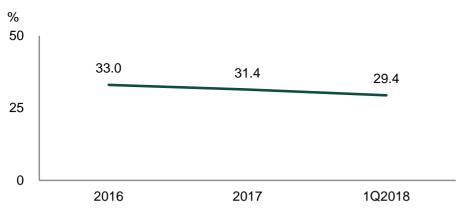




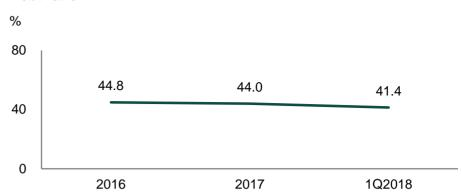
健全的財務結構



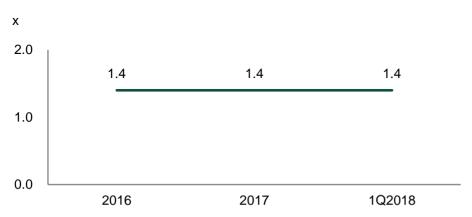
Gearing ratio¹



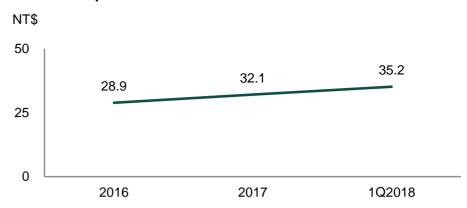
Debt ratio²



Current ratio³



Book value per share⁴



Notes: 1 Gearing ratio is defined as total debt / total assets; total debt includes short-term borrowings, notes payable, current portion of long-term debt, and long-term debt excluding current portion

² Debt ratio is defined as total liabilities / total assets

 ³ Current ratio is defined as total current assets / total current liabilities
 ⁴ Book value per share is defined as total shareholders equity / total shares outstanding

聲明



This presentation contains certain information in relation to Taiwan Cement Corporation (the "Company", incorporated as a company limited by shares in Taiwan, Republic of China) and its subsidiaries. The information in this presentation is strictly confidential.

The information in this presentation is subject to change without notice. It may not contain all material information concerning the Company and its subsidiaries (together with the Company, the "Group"). Neither the Company nor any of its affiliates, advisors or representatives makes any representation regarding, or assumes any responsibility or liability whatsoever (in negligence or otherwise) for, the accuracy or completeness of, or any errors or omissions in, any information contained in this presentation nor for any loss howsoever arising from the use of any information in this presentation. By attending or viewing all or part of the information in this presentation, you are agreeing to maintain confidentiality regarding the information disclosed in this presentation and to be bound by the restrictions set out below. Any failure to comply with these restrictions may constitute a violation of applicable laws.

The information contained in this presentation has not been independently verified. No representation or warranty, expressed or implied, is made as to, and no reliance should be placed on, the fairness, accuracy, truthfulness, completeness or correctness of, the information or opinions contained in this presentation. None of the Company, its advisors and representatives nor any of their respective holding companies, subsidiaries, associated undertakings, controlling persons or affiliates, nor any of their respective directors, officers, partners, employees, agents, advisers or representatives shall have any liability whatsoever (in negligence or otherwise) for any loss howsoever arising, whether directly or indirectly, from any use, reliance or distribution of this presentation or its contents or otherwise arising in connection with this presentation. It is not the intention to provide, and you may not rely on this presentation as providing, a complete or comprehensive analysis of the Company's financial or trading position or prospects. The information and opinions contained in this presentation are provided as of July 3, 2018 and are subject to change without notice. Unless indicated so, the financial information included in this presentation is unaudited and has not been examined, reviewed or compiled by independent public accountants. Nothing contained in this presentation, whether as to the past or the future and no reliance, in whole or in part, should be placed on the fairness, accuracy, truthfulness, completeness or correctness of the Company or their subsidiaries or affiliates has independently verified, approved or endorsed the material in this presentation.

The information in this presentation may not be forwarded or distributed to any other person and may not be reproduced in any manner whatsoever. Any forwarding, distribution or reproduction of this information in whole or in part is unauthorized. Failure to comply with this directive may result in a violation of the United States Securities Act of 1933, as amended, or the applicable laws of other jurisdictions.

This presentation has not been reviewed by any securities regulatory authority in any jurisdiction and no such authority has approved or disapproved or determined if this presentation is truthful or complete. This presentation is for information purposes only and does not constitute or form part of an offer, solicitation or invitation of any offer, to buy or subscribe for any securities, nor should it or any part of it form the basis of, or be relied in any connection with, any contract or commitment whatsoever.

This presentation does not purport to contain all of the information that may be required to evaluate the Company and the Group or otherwise important to you and you should conduct your own due diligence and independent analysis of the Company and the Group and the data contained or referred to in this presentation.

This presentation may not be taken or transmitted into the United States and is not for distribution, directly or indirectly, in or into the United States.

This presentation has not been and will not be registered with any governmental authorities in any jurisdictions.

None of the Company, its advisors and representatives intends or undertakes any obligation to provide any additional information or to update or otherwise revise this presentation or any other information otherwise made available to you. This presentation does not create an obligation on the Company, its advisors or representatives to consider any offer. The provision of the information contained in this presentation shall not be taken as any form of commitment on the Company, its advisors or representatives or on you to proceed with any transaction.

This document may contain forward-looking statements. Such forward-looking statements, such as descriptions relating to the development of the cement industry, are based on a number of assumptions. The validity of such assumptions are affected by a number of factors, both identified and unknown, and includes factors beyond the Company's control, and such factors may cause material deviations between the Company's actual performance to that expressed or implied in such forward-looking statement. Neither the Company nor any of its affiliates, advisors or representatives makes any representation as to the accuracy or completeness of these forward-looking statements. You are cautioned not to place undue reliance on these forward-looking statements are subject to risks both identified and unknown, involve inherent uncertainties and speak only as of the date they are made, and the actual results may differ materially from those expressly set forth or implied in any forward-looking statements herein. None of the Company, its advisers and representatives or their respective directors, supervisors, management, employees, agents, affiliates, advisors or representatives is responsible for updating the forward-looking statements in accordance with events or circumstances that occur after the date of this document.

This document has been prepared solely for informational purposes and does not constitute a recommendation regarding the securities of the Company and does not constitute and should not be considered as any form of financial or investment opinion or recommendation by the Company, its advisers and representatives or any of their respective affiliates or any of their directors, officers, employees, advisors, agents or representatives.

